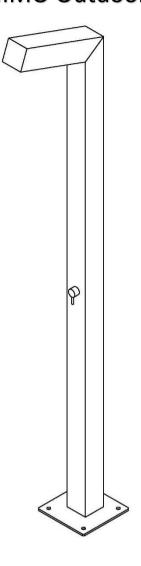
### **MINIMO Outdoor Shower**





#### **Ordering Information:**

	1	1				
Material:	Standard Decors:*	Supply Direction:	Additional Features:			
S	P SB FB					
С	SLS GWL SNL SL GC SM	BF SF	SM	нс	LE	WT**

<sup>\*</sup>For Custom Decors check the Catalogue or contact the sales representative

#### **ORDERING INFORMATION**

#### Material

- \$, collection made of natural stone Kanfanar
   (\*other stone type on request)
- **C,** collection made of of *The Marazzi* porcelain stoneware.

#### **Standard Decors**

Standard Decors available for **S** collection:

❖ P - Polished



SB - Sandblasted & Brushed



\* FB - Flamed & Brushed



<sup>\*\*</sup> Available for Ceramic material only

# **KORTA**

#### **Standard Decors**

Standard Decors available for **C** collection:

**SLS** - Saint Laurent Satin



❖ GWL - Golden White Lux



SNL - Sahara Noir Lux



❖ SL - Statuario Lux



❖ GCS - Grigio Carnico Satin



❖ SM - Smoke Natural/Matt

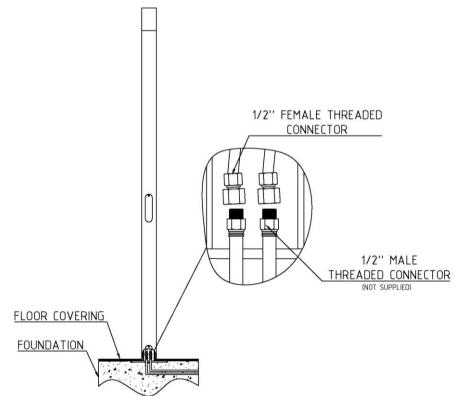


#### **Supply Direction**

Two options for shower installation:

#### ❖ Back Feed

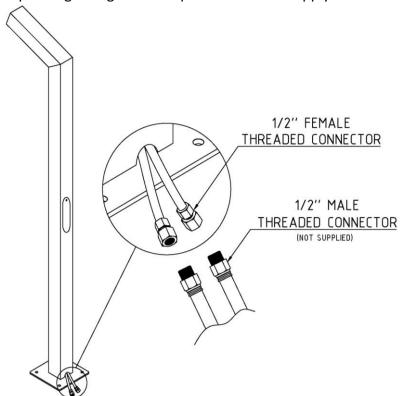
- Underground supply installation prepared
- Necessary height of inlets and fitting connection type to be made according the provided Installation Instruction





#### ❖ Side Feed

- Connection enabled outside shower body
- No underground preparation needed
- Corresponding fittings must be provided on the supply ends



For more details, please refer to *Installation Instructions*.

### MINIMO



#### **Additional features**

With each shower following additional features are possible:

- MS Motion Sensor\*
- + HC Anti-frost heating cable
- ❖ LE Logo engraving
- ❖ WT Solar heated 3,5 I / 0,8 gal water tank\*\*

\*On request if desired both cold and hot water

#### **SPECIFICATION FEATURES**

#### **Shower System**

Consists of:

- ❖ 4 flexible stainless steel knitted hose ½"
- 2-way mixing mechanism with faucet and handle, showerhead
- The informed Nattura S shower catalyst with beneficial well-being effects

This basic system is subject to change depending on chosen additions.

#### **Water Pressure**

- $\clubsuit$  Min = 2 bar  $\sim$  29 PSI [lb/in<sup>2</sup>]
- $\clubsuit$  Max = 4 bar  $\sim$  58 PSI [lb/in<sup>2</sup>]

#### **Operating Voltage**

24VDC (If additional features are chosen)

#### Maintenance

Regularly clean with soft cloth.

#### Usage

Outdoor

#### Warranty

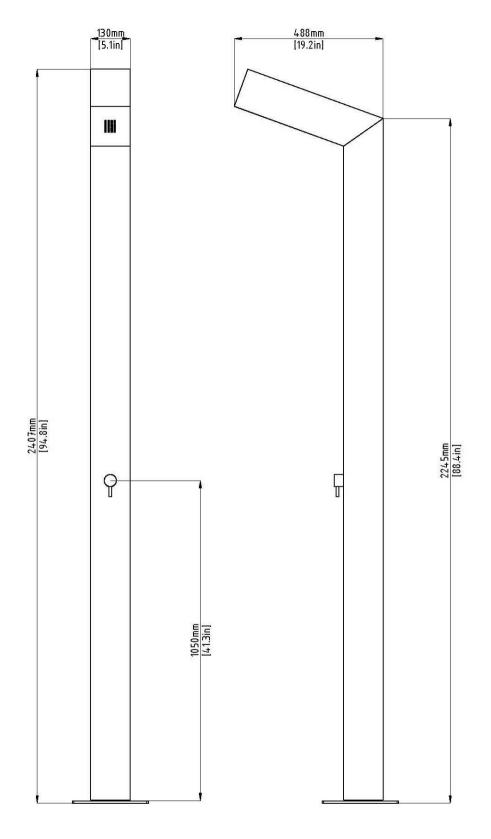
3 years warranty regarding defects in material and shower system.

<sup>\*\*</sup> Available for Ceramic material only





# PRODUCT DIMENSIONS AND WEIGHT Stone



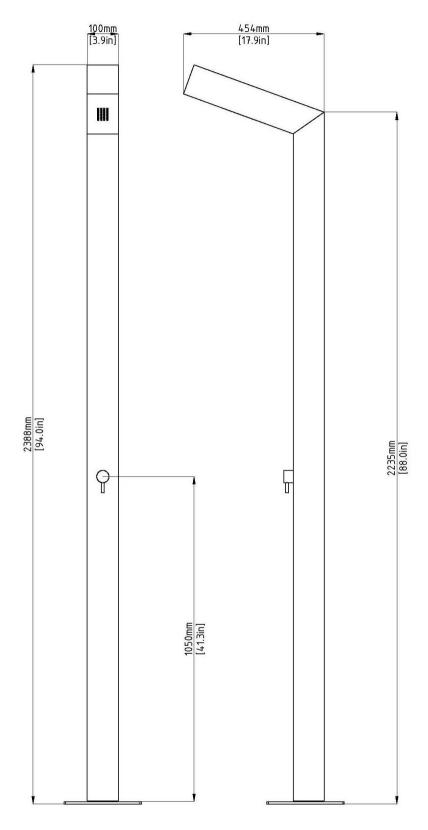


78kg / 172lbs





# PRODUCT DIMENSIONS AND WEIGHT Ceramic





30kg / 66lbs





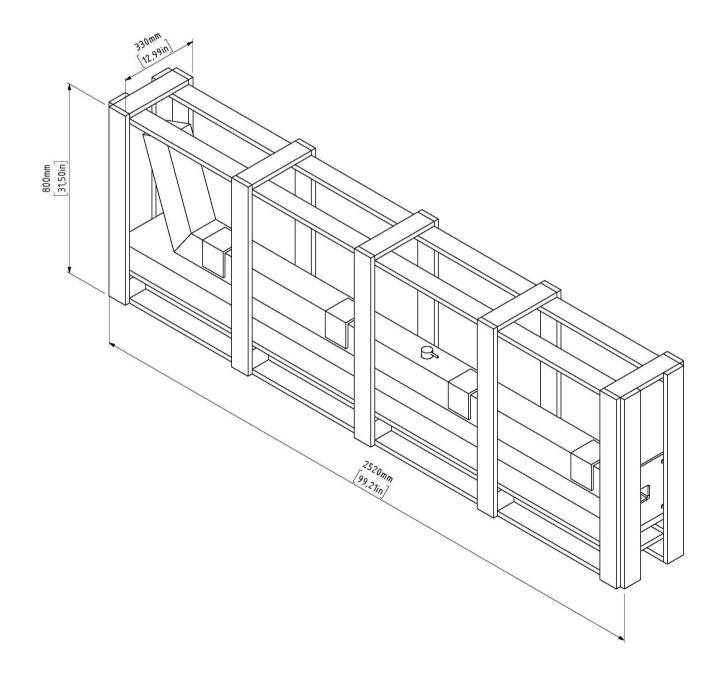
#### **PACKAGING INFORMATIONS**

#### **Delivery Box Dimensions/Weight Stone**

❖ 2520 x 800 x 330 mm∼ 99 x 31,5 x 13 in



107kg / 236lbs





#### **Delivery Box Dimensions/Weight Ceramic**

2520 x 800 x 330 mm99 x 31,5 x 13 in



59kg / 130lbs

